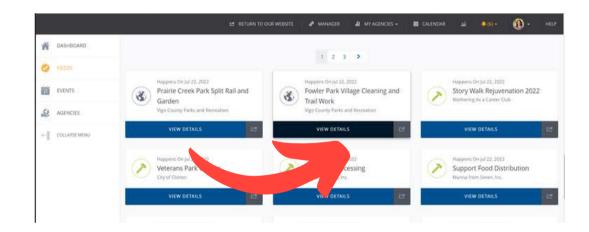


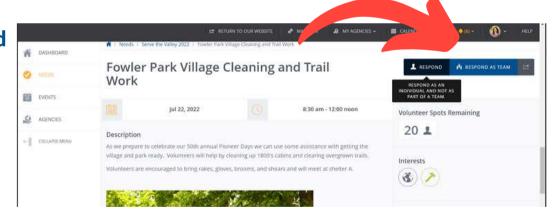
Volunteer Sign-Up Guide

Select a volunteer need to learn more.



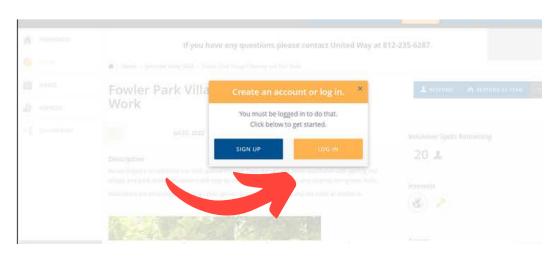
Once you find a need to sign up for you will respond.

You can respond as an individual or a team (2+).



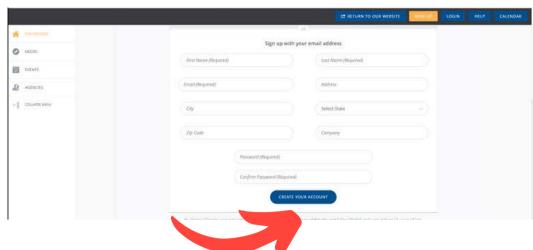
Individual Response

You will need to sign-up for the site or log-in if you already have an account.



Individual Response

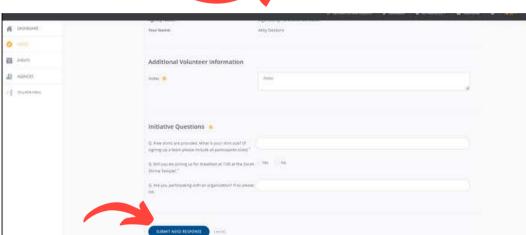
For a new account fill in the required info and hit Create.



Individual Response

Fill out the initiative questions and hit submit!

ALL DONE!



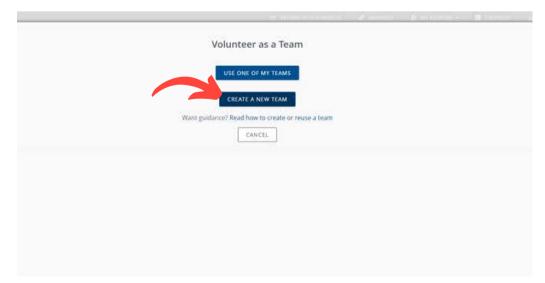
Team Response

To reply for 2+ people use this option.



Team Response

Select Create a New Team



Team Response

Create a team name.

If you are volunteering select Add Me.

If you are signing up others only skip this step.

Team Response

Check the leader box.

Click yellow triangle to answer shirt size and breakfast questions.

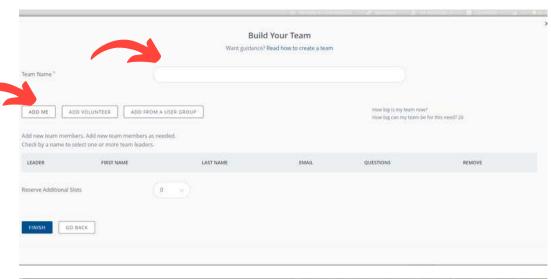
Team Response

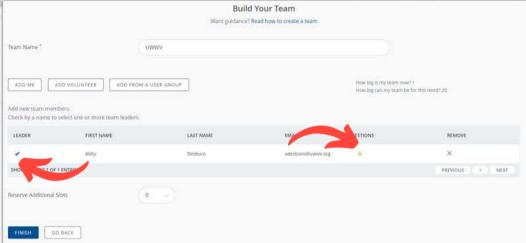
If you want to list other volunteers names select Add Volunteer.

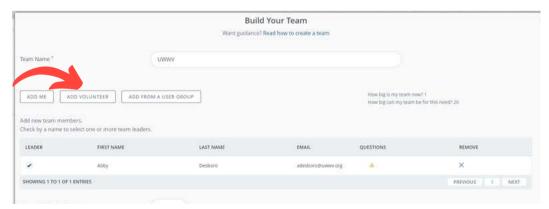
Team Response

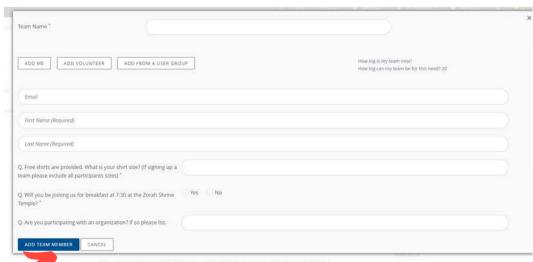
Fill in required info and click Add Team Member.

If you do not know shirt size type TBD. Email shirt sizes to adesboro@uwwv.org





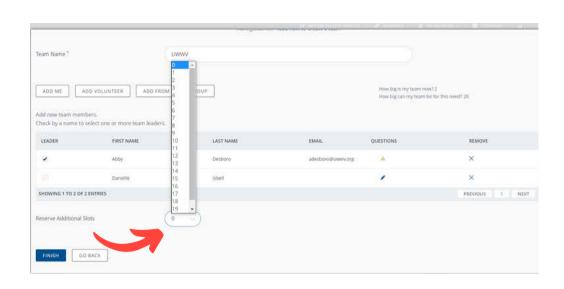




Team Response

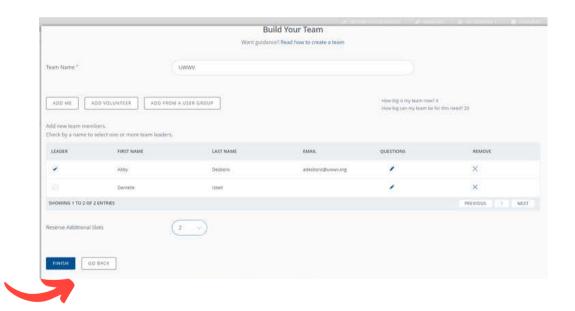
To skip listing all volunteers select the reserve additional spots for those not listed above on the team.

For shirt sizes just list sizes and quantity under a listed team members questions.



Team Response

When all set click Finish to submit your registration.



Team Response

To update your team
- add/remove
members or slots,
change/add shirt
sizes, or update
breakfast RSVP click
your profile and
select My Teams.

