

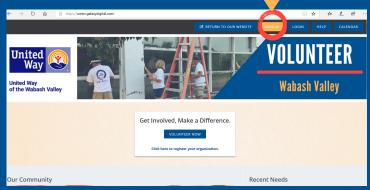


VOLUNTEER

Wabash Valley

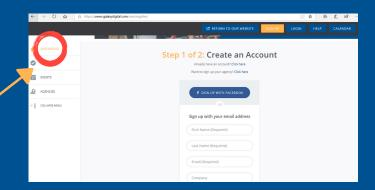
VOLUNTEERING - SIGNING UP AND THE BASICS

- 1. Go To UWWV.ORG
 - Click on "Volunteer"
- 2. Now you are on Volunteer
 Wabash Valley
 Click on "Sign Up"





3. Create a Volunteer Account



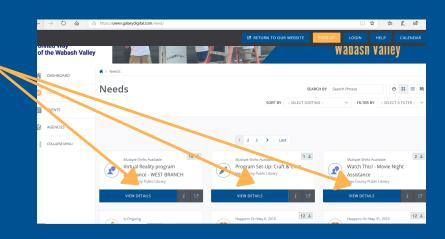
- 4. Return to the main page
 - Click on "Dashboard"

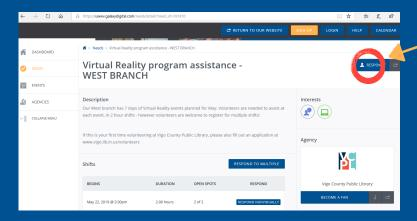


5. Click on "Volunteer Now"- Takes you to Needs

6. Look through Needs to see where you would like to volunteer.

- Click on "View Details"





7. Click on "Respond"

- This puts you in direct contact with the agency or organization you chose.

***Become a fan

- This allows you to receive notifications of that organizations new needs when they post them.

